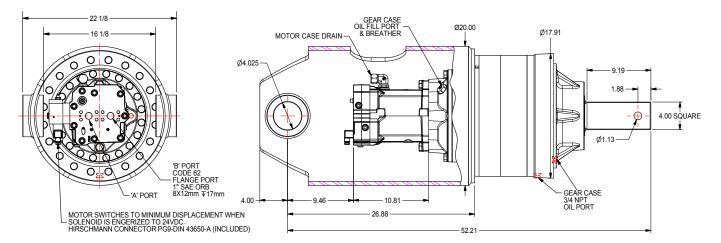


## D440 Series Digger Drive 40,000 FT-LB TORQUE

Data Sheet PSD440QD\_5\_17

Eskridge drive heads are ideal for the construction, anchor setting, and utility markets. The D440 series drive head utilizes a heavy duty three stage planetary gearbox and a Load-N-Lock shaft retention system for extreme duty situations. The drive head uses a highly efficient variable displacement piston motors for maximum speed and torque. Eskridge has over 40 years of experience in the manufacture of DiggerDrives<sup>™</sup>.



## TECHNICAL SPECIFICATIONS

HYDRAULIC MOTOR INFORMATION

DIGGER ROTATION: PRESSURIZE OIL PORT 'A' FOR CW ROTATION DISPLACEMENT: 135 CC MAXIMUM, 65 CC MINIMUM MAXIMUM PRESSURE: 5000 PSIG (345 Bar) MAXIMUM HIGH SPEED FLOW: 70 GPM (265 LPM) MAXIMUM LOW SPEED FLOW: 125 GPM (473 LPM) TYPE: TWO SPEED AXIAL PISTON MOTOR SPEED CONTROL: SOLENOID 24VDC <26W (ENERGIZED HIGH SPEED) MOTOR CASE: -12 JIC CASE DRAIN REQUIRED MOTOR CASE PRESSURE: 37 PSIG (2.5 Bar) MAX **PLANETARY GEARBOX INFORMATION** RATIO: 81.25:1 RATED OUTPUT TORQUE: TO 40,000 ft-lb (54,230 N-m) SHAFT PULL-OUT: 30,000 lbf (133,450 N) PRESSURE LOAD: 45,000 lbf (200,170 N) SHAFT RETENTION: LOAD-N-LOCK SHAFT RETENTION

OIL TYPE: 80W90 EP or GL-5

OIL CAPACITY: 4.4 gal (16.8L)

WEIGHT: 1,290 lb (585 kg)

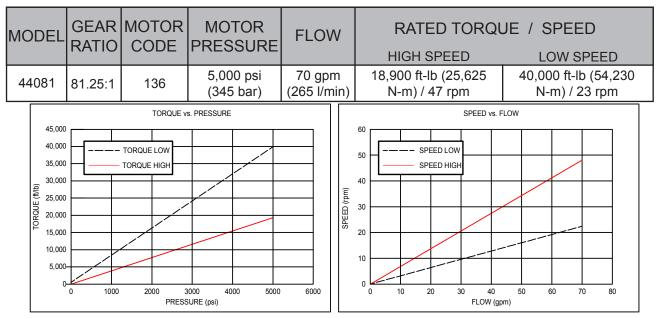
OUTPUT SHAFT: 4 in (101.6mm) SQUARE BAIL BOSS: 4 in (101.6mm)

For more information regarding Planetary Diggerdrives and other innovative products, feel free to contact us at:

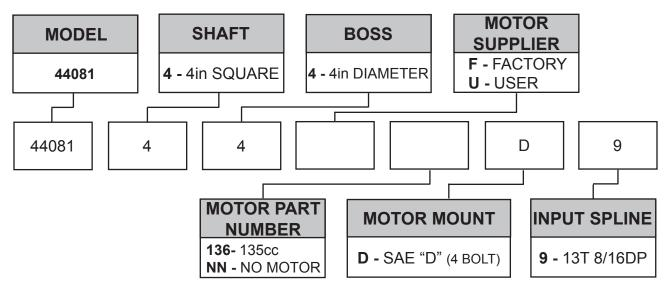
1900 Kansas City Road • Olathe, Kansas 66061 • USA PHONE: (913) 782-1238 • FAX: (913) 782-4206

WEBSITE: www.eskridgeinc.com • E-MAIL: sales@eskridgeinc.com

## **Technical Data**



TORQUE AND SPEED CHARTS ARE BASED ON ANALYTICAL CALCULATIONS THAT USE AVERAGE GEARBOX AND MOTOR EFFICIENCIES. STARTING TORQUES ARE APPROXIMATELY 25% LESS THAN RUNNING TORQUE. SYSTEM BACK PRESSURE WILL REDUCE THE RUNNING TORQUES PROPORTIONALLY.



## **IMPORTANT INFORMATION...**

ESKRIDGE, INC. EXPRESSLY DISCLAIMS ANY IMPLIED WARRANTY OF MERCHANTABILITY OR FITNESS FOR ANY PARTICULAR PURPOSE FOR THE PRODUCTS SHOWN HEREIN. Any claims based on or related to the products shown herein will be satisfied only by repair or replacement in Eskridge, Inc.'s sole discretion to the extent covered by Eskridge's Product Warranty. Eskridge, Inc. is not liable for incidental or consequential damage of any kind or nature that relate in any way to the products shown herein. For complete warranty information, please refer to Eskridge, Inc.'s Product Warranty that applies to the products shown herein and is incorporated by this reference as if fully set forth. A copy of Eskridge, Inc.'s Product Warranty can be obtained by writing Eskridge, Inc. at P.O. Box 875, 1900 Kansas City Road, Olathe, Kansas 66061